
Diamond Range Entrance doors





### Content

Inspiring ideas for your home	Page 03
Composite front doors range	Page 04 - 05
Thermal efficiency	Page 06 - 07
Take your pick	Page 08 - 09
Traditional door styles	Page 10 - 29
Contemporary door styles	Page 30 - 37
Heritage door styles	Page 38 - 43
Soild options	Page 44 - 45
Side panels	Page 46 - 47
Fire doors	Page 48 - 49
Obscure glass options	Page 50 - 51
Colour options	Page 52 - 53
Hardware options	Page 54 - 61
Your questions answered	Page 62 - 63



## Inspiring ideas for your home

All our doors comply with the latest building products regulations and we are BSI registered which assures you of our commitment to each and every door.



#### Along with quality, we have not forgotten style. Whether you live in a traditional or modern home we have a design to suit.

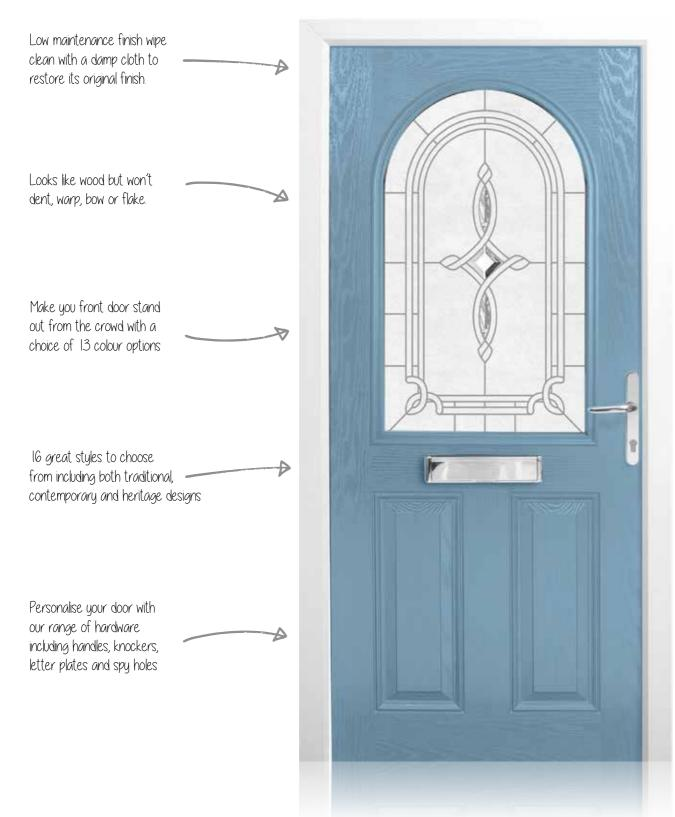
In this brochure you are sure to find a style to meet your taste with a vast range of colours, woodgrain finishes, glass options and hardware. Every door will be tailored to your requirements.

#### All doors come complete with:

- Fully reinforced 70mm PVC-U outer frame
- A full multipoint locking system with anti-bump cylinder, keeps, handles and threshold
- Doors are prehung in their frame left or right handed to your requirements
- All double glazed units are made to EN1279 for added security and insulation
- Secured by Design approved specification available on request
- All doorsets come with a 10 year guarantee
- We can also supply a range of extras including letterplates, door viewers, numerals, cills and knockers.



## Composite front door range

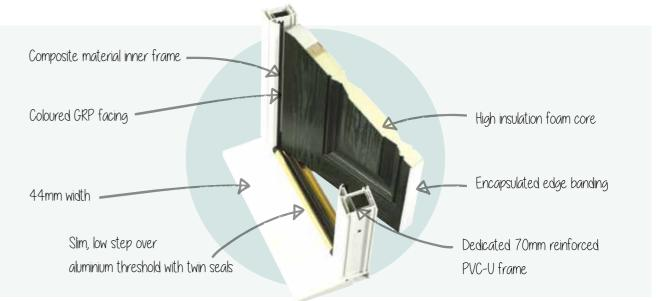


#### Door construction

All of the doors in this range come under the phrase GRP. This stands for Glass Reinforced Plastic, and is more commonly known as fibreglass.

GRP is a material that is commonly used in the most challenging marine applications, so it makes a perfect finish for external doors.

It is light, requires very little maintenance, and can be manufactured in a variety of attractive styles. It has a high resistance to denting, warping, bowing, twisting, splitting, peeling, flaking, cracking and fading, making them extremely durable.



#### Why fibreglass?

Fibreglass is best described as a combination of the top attributes of all types of modern door materials. Unlike some other types of material, fibreglass will not splinter, dent or rust assuring you of a sound investment for your property. Our doors are finely crafted to replicate the appearance of wood. We combine the elegance of timber with the high performance thermal and security aspects you would expect.

For many years fibreglass has been used for boat building, army tanks and formula one cars and now the material has been extended to exterior doorsets.

At Safedoors our composite doors benefit from the aesthetic, traditional appearance of wooden doors, without the regular maintenance needed to keep them looking great, with greater thermal efficiency.

Each door is made-to-measure to ensure the exact size and shape for your property. Once installed it will never need re-adjusting.



## Thermal Efficiency

All Safedoors are assessed under a scheme by the British Fenestration Rating Council (BFRC) called the Door Set Energy Ratings Scheme (DSER).

This scheme follows a familiar rating system often found in common household items such as fridges and televisions. The scheme shows how energy efficient each door is on a sliding scale 'A++' rated being the highest achievable.



7 styles A rated classified doors with less than 5% of glass area.



#### 9 styles B rated classified doors with 5% to 20% glass. Requires Low E glass.







This rating is increasingly important as it could reduce your heating bills significantly by less heat escaping through an ill fitting or thermally inefficient doorset.

Safedoors has 7 styles that have achieved an A rating. The other styles, because they have a larger area of glass in the door have a very creditable B rating.

So Safedoors not only keep your property warm but should reduce your energy bills.

×17

## Take your pick

Follow our step by step guide to make selecting your new Safedoor as easy as 1, 2, 3...





STYLE

#### **Door style**

Solid or glazed? Traditional contemporary or heritage? Whatever your style preference you will find a door to suit your home in the Safedoors Diamond range.



COLOUR OPTIONS

#### Colours

With 13 great colours to select from you really will be spoilt for choice. For a more traditional timber feel you could opt for Rosewood or Antique Oak. Maybe you'd like the old fashioned charm of our Chartwell Green or Soft Cream or maybe you'd like to add a dash of colour with one of our Red or Aubergine doors. Whatever your colour preference our doors are low maintenance and won't ever need painting.



#### Glass

If you select a glazed design we have many decorative and plain glass options for you to choose from. All double glazed units are made to EN1279 for added security and insulation.

We can also offer side panels in a number of designs should you want to increase the light in your entrance area.



HARDWARE OPTIONS

#### Hardware

Just like a cherry on top of a cake our hardware range is designed to complement your Diamond Safedoor.

We offer a selection of handles, knockers, letter plates and spy holes in a variety of colours and finishes allowing you to truly personalise your door.





DOOR SECURITY

#### Security

We know how important it is to feel safe, when you are both in and out of the house. This is why all of our doors come complete with a Yale multipoint locking system which means that the door locks in three places along the opening section giving that extra strength against the frame of the door and cylinder.


If you would like to upgrade to the Secured by Design specification recommended by the police authority then please let us know when you place your order.

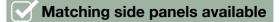




### Cheltenham

This classic style door continues to remain one of our most popular designs. The simplistic style is brought to life by the exciting glass designs which can reflect your individual style. Solid option available on page 44.





PAGE 13

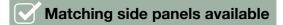
\*The main feature in the glazing is available in red, blue, green or black. N.B. we create this stunning coloured effect through a mix of colours (not solid) to complement the door. \*\*Diamond style glass available in black, green, blue, red or clear.

### Cheltenham Arch

A variation on the popular Cheltenham style with an arch top to the glass cassette. This allows plenty of light into the entrance area whilst still retaining privacy.




\*The main feature in the glazing is available in red, blue, green or black. N.B. we create this stunning coloured effect through a mix of colours (not solid) to complement the door. \*\*Diamond style glass available in black, green, blue, red or clear.



### Cheltenham Brow

Like the Cheltenham Arch, the Brow offers that little differentiation on the glass cassette but with the same stylish glass designs to choose from.



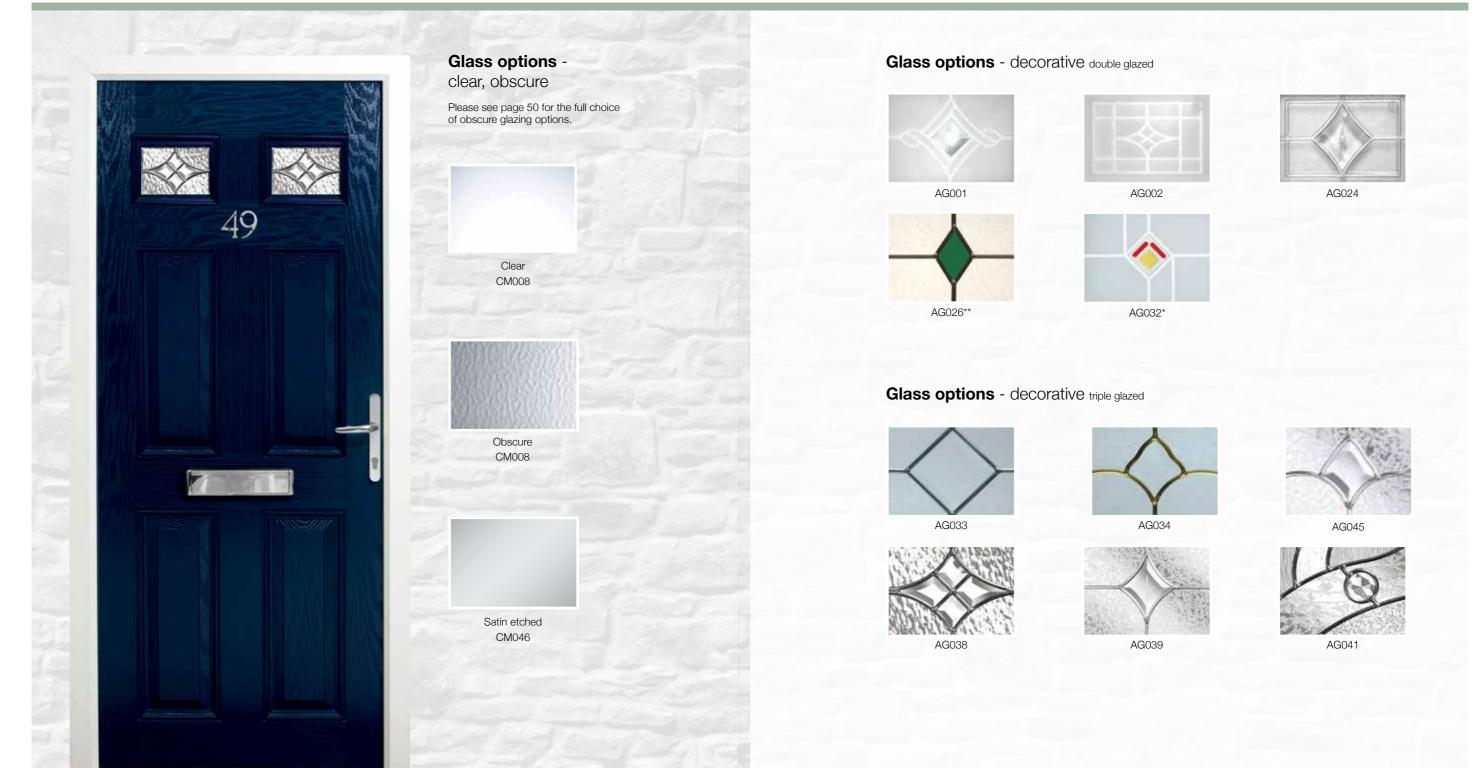


PAGE 17

ate this stunning coloured effect through a mix of colours (not solid) to complement the door. \*\*Diamond style glass available in black, green, blue, red or clear.

### Aintree 2

The glazed top section adds a beautiful feature to this door whilst maintaining your privacy. Choose from our colour options and glass designs to create the perfect finish for your home. Solid option available on page 44.




PAGE 19

\*The main feature in the glazing is available in red, blue, green or black. N.B. we create this stunning coloured effect through a mix of colours (not solid) to complement the door. \*\*Diamond style glass available in black, green, blue, red or clear.

### Aintree 4

The Aintree 4 style allows light into your hallway and makes the glass a real feature of the door adding vibrancy and style to your chosen design.



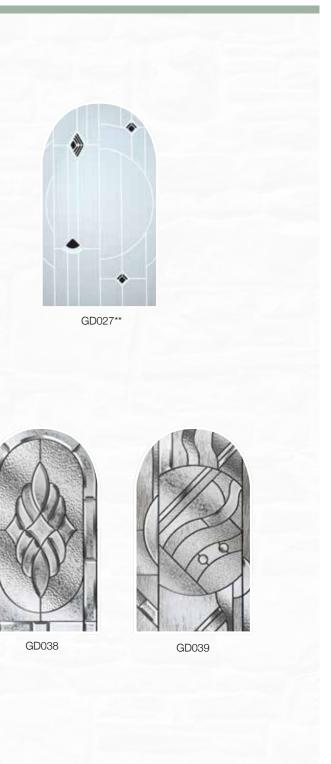
\*The main feature in the glazing is available in red, blue, green or black. N.B. we create this stunning coloured effect through a mix of colours (not solid) to complement the door. \*\*Diamond style glass available in black, green, blue, red or clear.

### Goodwood

The large glazed area with the elegant curved design makes this door extremely appealing. Stunning bevelled glass designs are certain to rebound the light creating a wonderful glow.








### Newbury

This stylish design allows you to add your personal touches by customising it with your choice of glass, hardware and allowing light into your home.

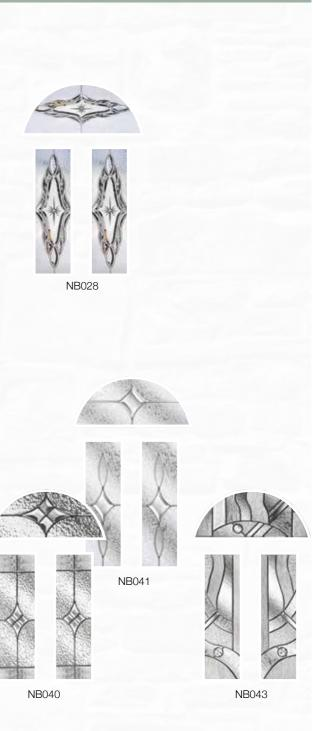


\*The main feature in the glazing is available in red, blue, green or black. N.B. we create this stunning coloured effect through a mix of colours (not solid) to complement the door.

### Newbury 3

The extra glazed panels make an all together more decorative door when combined with your choice of glazing.








\*The main feature in the glazing is available in red, blue, green or black. N.B. we create this stunning coloured effect through a mix of colours (not solid) to complement the door.

### Sandown

For maximum light, this is the door for you. With a choice of contemporary new glass designs as well as some more traditional choices, the Sandown makes a perfect front or back door.






PAGE 29

\*The main feature in the glazing is available in red, blue, green or black. N.B. we create this stunning coloured effect through a mix of colours (not solid) to complement the door. \*\*Diamond style glass available in black, green, blue, red or clear.



### York

This contemporary design offers a modern appearance with glazing panels that allow individual style and natural light into your home.





\*The main feature in the glazing is available in red, blue, green or black. N.B. we create this stunning coloured effect through a mix of colours (not solid) to complement the door. \*\*Diamond style glass available in black, green, blue, red or clear. \*\*\*Satin etched glass.

## Plumpton

Our heritage cottage door gets a modern twist with glazing options that can be placed in three different locations.






PAGE **35** 

\*The main feature in the glazing is available in red, blue, green or black. N.B. we create this stunning coloured effect through a mix of colours (not solid) to complement the door. \*\*Diamond style glass available in black, green, blue, red or clear.

### Ascot

This elegant design features two half circle apertures with a wide choice of glazing to suit both traditional and contemporary properties.



PAGE 37

\*The main feature in the glazing is available in red, blue, green or black. N.B. we create this stunning coloured effect through a mix of colours (not solid) to complement the door.



# Heritage Door Styles OPTIONS


## Cottage

The perfect cottage door that works in all types of properties old and new. Solid option available on page 44.



### Chepstow

Replicating a traditional timber tongue and groove door with a large glass design ideal for creating a light entrance. Often used as a back door, it would also look great on a cottage or country house.



PAGE **43** 

ate this stunning coloured effect through a mix of colours (not solid) to complement the door. \*\*Diamond style glass available in black, green, blue, red or clear.

## Solid Options

For those wanting to recreate a traditional timber door we have three great styles to choose from...



This classic style replicates traditional timber designs and is always a popular choice. Shown in Blue with Chrome letter plate, handle and numerals.

#### Cheltenham

Another classic design, the Cheltenham has proved to be a top selling door. Shown in Green with Gold letter plate, handle and urn knocker.

#### Cottage

The ideal door for rural properties or those looking to recreate the traditional cottage feel. Ideal as a back or front door this design is perfect for traditional properties wishing to maintain an authentic character.



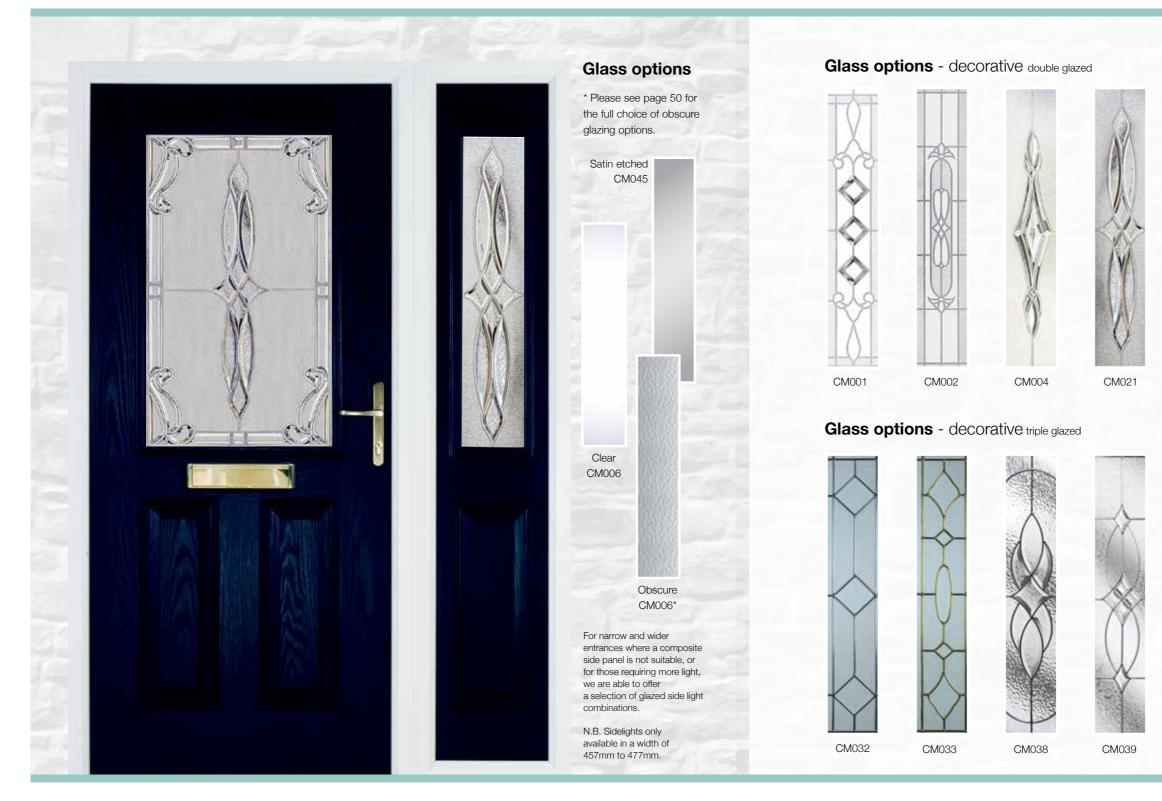
Cheltenham Solid






### Side Panels

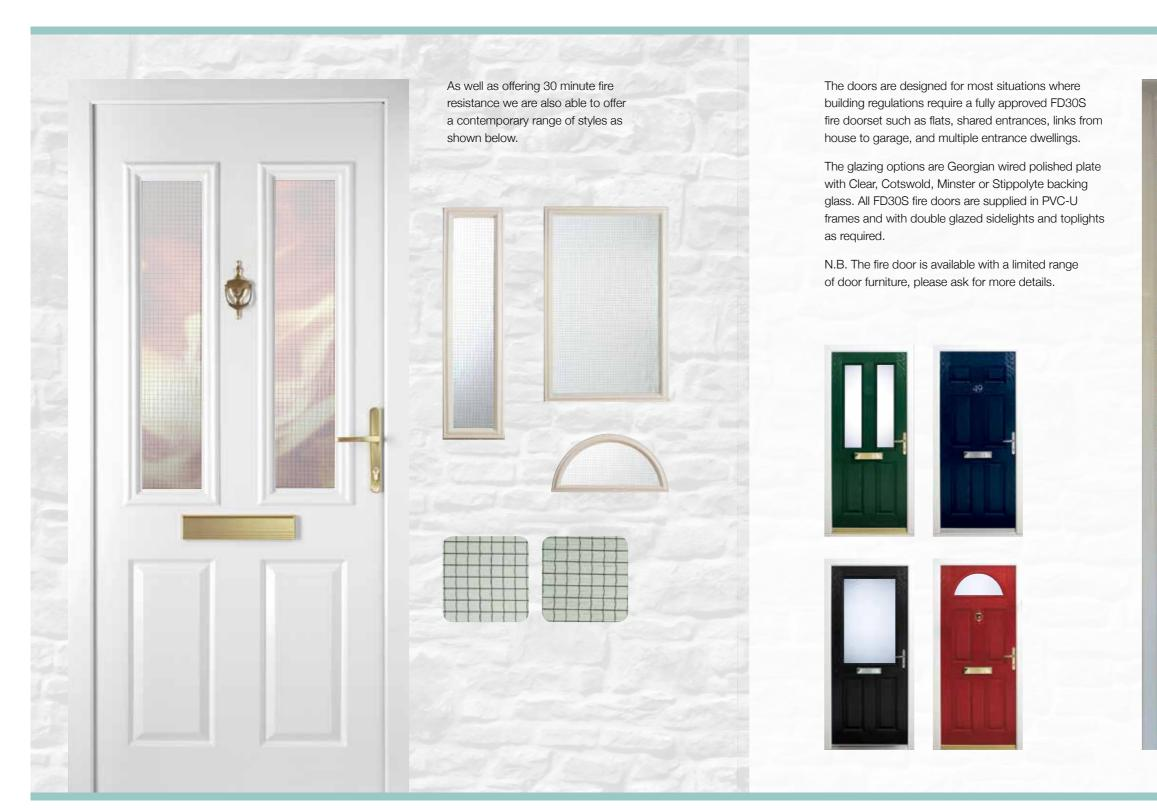
Adding side panels to your home's front entrance can really create a feeling of grandeur. Used on either or both sides of the door the extra glazed areas allow more light into your home.





### Fire Doors

Our 30 minute fire doors have been designed to the highest specifications and tested to comply with the exacting standards of BS476 Parts 22 and 31.







Choose your level of privacy by adding backing glass or keep it clear for maximum light.

Doors which offer an obscure glass option can use any of the below designs.



Arctic



Charcoal



Digital



Contora

Minster





Cotswold



Stippolyte



PAGE **51** 




Whether you opt for classic white or add a bold splash of colour with our aubergine door you can be sure your Safedoor will make a great addition to your home.



All doors are supplied with a white internal face and frame with the exceptions of Antique oak and Rosewood which can be supplied as colour on colour.

All colours are a visual representation only. Please ask for samples if you would like to see accurate swatches.

Anthracite Grey





Once you have decided on your door style, colour and glass design you can really add the finishing touches with our stunning range of suited hardware.

**Complement your door with;** Handles, Pull bars, Knockers, Spy holes, Letter plates, Letters & numerals

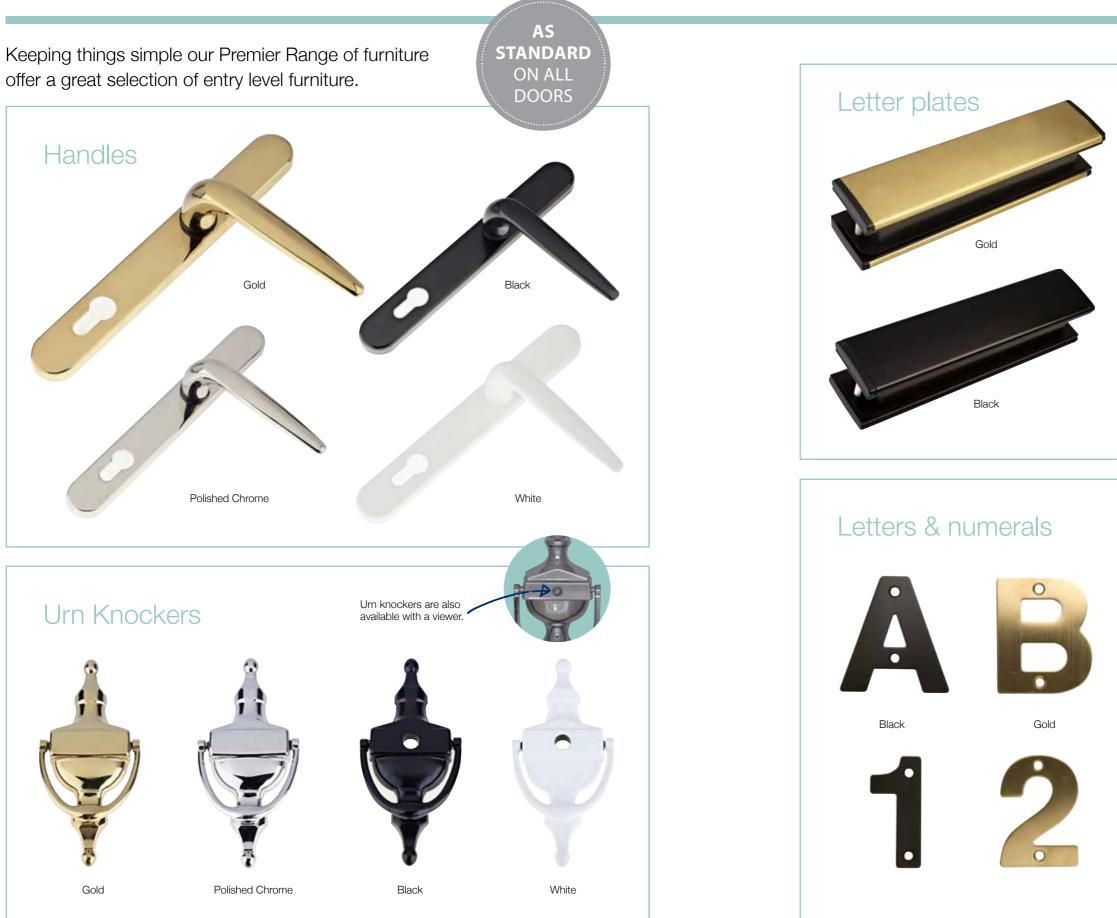
**Available in;** Gold, Chrome, Black, White, Bright Bronze, Graphite, Antique Black

Weather bars offered on all doors which helps protect the door during rain and snow storms. Weather bars are available to match the door colour.





#### Premier Range







White



Polished Chrome




#### Premier Plus Range

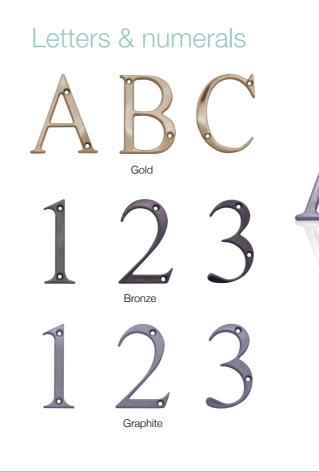
With a wider selection of colours and accessories our Premier Plus range will be a great addition to your door.



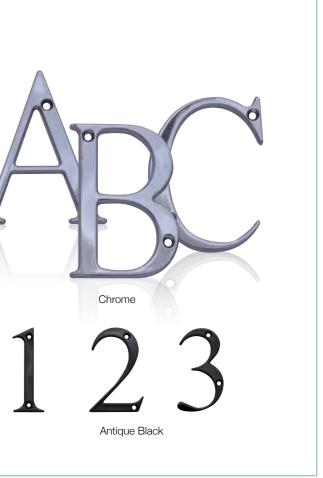









PAGE **58** 



#### **Deluxe** Range

Use these stainless steel products to add a real wow factor to your door. Available in polished gold or silver.



Add the finishing touches to our contemporary door range using this sleek range of accessories.



#### Hinge Range



PAGE **60** 





We know that any purchase for your home is important and naturally you may have some questions.

We have tried to answer as many of these as possible on the following pages. However if there is anything we may have missed you can always get in touch with us by emailing mail@safedoors.co.uk.

#### Who makes my door?

We are the original composite door company and have been manufacturing doors for 25 years. We have been manufacturing doors in the UK for households across the country for over two decades and have more experience than any other company in making sure your order satisfies your requirements. In fact we have manufactured over a million doorsets in that time.

#### What guarantee does my door come with?

We guarantee EVERY door for 10 years from the date of installation giving you peace of mind in your investment.

### What security aspects does my door come with?

We always fit the latest high security locking devices available to us. Each door comes with a full multipoint locking system which means that the door locks in three places along the opening section giving that extra strength against the frame of the door. If you would like to upgrade to the Secured by Design specification recommended by the police authority then please let us know when you place your order.

#### Are you environmentally friendly?

Yes indeed we take our environmental responsibilities seriously. We have the ability to recycle all our offcut material. Added to that we use recycled material (RCM) as a reinforcer in our door frames providing you with superior strength as well as offering a more sustainable substitute to steel.

#### Are the doors thermally efficient?

Yes we have worked hard to constantly improve the U-values of our doors. The U-value signifies the thermal efficiency of the door the lower the value the better the door. We have achieved some of the lowest values in the marketplace meaning that your heating bills will be lower and your house warmer.

#### What hardware can I choose?

We are able to supply a full range of hardware to suit your chosen door design. We offer a suited approach which means that all hardware matches whatever you order. Choose from a knocker, letterplate, numerals and spyhole. All designs come in a choice of Gold, Chrome, Black, White or Bright Bronze, Graphite and Antique Black. See page xx for more details.

#### **Glass choices**

We offer a clear backing glass as standard. All our double glazed units are fitted with a high energy efficient and elegant black spacer bar as standard.

#### What colour door can I order?

Please see page 52 for the full list of colours we offer. Note the inside of the door will be white unless otherwise stated. Woodgrain finishes may vary from door to door as like timber painting or staining the process may result in some slight variation in colour. This adds to the aesthetics of the door finish.

#### Does the door open to the right or left?

When your order is taken you will be given the choice of having the hinges on the left or right hand side.

#### Is the door compliant?

Yes. All of our doors are fully compliant to the latest building regulations. You can also be assured that we are a BSI registered company which means that our management and quality control are right up to date throughout the manufacturing process. All doors have a rating of 1.5 W/m2/K or less and thus conform to the latest building regulations.









All information in this publication is provided for guidance only and is given in good faith. As it is company policy to continually improve products, methods and materials, changes of specification may be made from time to time without prior notice. Slight variations in colour may occur due to the handcrafted nature of the product or the limitations of the printing process. This statement does not affect your statutory rights. Ref PD14883 SAFEDOORS